Healthspirations Cookbook

Visit <u>thechristhospital.com/healthspirations</u> for healthy tips and more!





Table of Contents

REAKFASI	
Apple & Peanut Butter Breakfast Bars	3
Cherry Almond Overnight Oatmeal	4
SALAD	
Salad in a Jar	5
Black Bean, Corn & Quinoa Salad	6
Tabbouleh	7
SIDE DISH	
Red White & Blue Potato and Egg Salad	8
Easy Roasted Vegetables	9
Broccoli, Mushroom & Whole Grain Bake	10
Grape & Goat Cheese Truffles	11
ENTREE	
Healthier Cincinnati Chili	12
Homemade Pizza Dough	13
Pesto, Tomato & Ricotta Pizza	14
Zucchini & Goat Cheese Pizza	15
Spiral Potato Pizza with Rosemary	16

WINTER WARM-UPS		
Cozy Winter Drinks	17	
Warm & Cozy	18	
I'm Dreaming of a White Bean Soup	19	
ST. PATTY'S DAY		
Refreshing St. Patty's Day	20	
Leprechaun-Approved Dips	21	
Pot O' Gold Stew & Kalecannon	22	
DRINKS		
Refreshing Summer Drinks	23	
Refreshing Summer Smoothies	24	
Irresistible July 4 th Smoothies	25	

Breakfast:

Apple & Peanut Butter **Breakfast Bars**

10 servings • 214 calories / serving

Try out this tasty and wholesome apple, oats and peanut butter bar for an easy breakfast on the go!

WATCH FULL RECIPE VIDEO



ingredients:

1/4 cup unsweetened

applesauce

1/2 cup natural, no-sugar-added

peanut butter

1/4 cup brown sugar

1 teaspoon vanilla extract

3/4 cup lowfat milk

1 egg, beaten

1 cup all-purpose or white whole

wheat flour

1 teaspoon baking soda

1 teaspoon cinnamon

Pinch of salt

1 1/2 cups rolled oats

2 cups finely diced apple

nutrition:

214 calories

8g fat

7g protein

175mg sodium

33g carbs

4q fiber

Preheat oven to 375°; grease a 9x9-inch baking pan. In a bowl, stir together the applesauce and peanut butter until smooth. Stir in brown sugar. Add vanilla, milk and egg and mix well (mixture will be clumpy). Add flour, baking soda, cinnamon and salt and stir until smooth. Stir in oats and apple. Transfer batter to prepared pan. Bake until bars are set, about 20 minutes. Let cool, then cut into 10 rectangles.

Breakfast:

Cherry Almond Overnight Oatmeal

1 serving • 148 calories / serving

Prepare this the night before and toss it in your bag on the way out the door in the morning to kick-start your day.

WATCH FULL RECIPE VIDEO



ingredients:

3/4 cup nonfat milk or plain

almond milk

1/2 cup old-fashioned rolled oats

1 teaspoon packed light

brown sugar

1/4 teaspoon finely grated

lemon zest

Few drops pure vanilla extract

Few drops pure almond extract

Pinch of salt

1/3 cup frozen cherries

1 tablespoon toasted sliced

almonds, for serving

Honey, for serving (optional)

nutrition:

148 calories

7g fat

14g protein

242mg sodium

118g carb

6g fiber

In a pint Mason jar, combine the milk, oats, brown sugar, lemon zest, extracts and salt. Shake well. Add the cherries. Refrigerate overnight. Before serving, top with sliced almonds and a drizzle of honey.

Salad: Salad in a Jar

1 serving • 347 calories / serving

Sticking to your wellness goals is easier when you plan ahead. Stock your fridge with this easy salad in a jar, perfect for a grab-and-go healthy lunch.

WATCH FULL RECIPE VIDEO



ingredients:

8-10 small cherry or grape

tomatoes

1/2 cup shredded cooked

chicken

Handful fresh green beans, trimmed to 1-inch lengths

3 little fingerling potatoes

A few pitted black olives

3–4 leaves butter lettuce, cut into thin ribbons

1 tbsp. vinaigrette dressing

Salt and pepper

nutrition:

347 calories

9 g fat

566 mg sodium

40 g carbs

10 g fiber

29 g protein

Prepare the green beans and fingerling potatoes: In a pot of boiling salted water, cook the potatoes until just tender, about 8 to 10 minutes; use a slotted spoon to remove the potatoes to a colander to cool. To the same pot, add the green beans and cook 5 minutes; transfer to a colander and run under cold water to stop cooking. Slice the potatoes into rounds about 1/4-inch thick.

Spoon a generous tablespoon of dressing into the bottom of the jar, then layer the rest of the ingredients in this order: cherry tomatoes, shredded cooked chicken, green beans, sliced potatoes, black olives and, finally, lettuce. Season with pepper. Keep refrigerated until about 30 minutes before serving. Shake the jar to distribute the dressing.

Salad:

Black Bean, Corn & Quinoa Salad

4-6 servings • 282 calories / serving

This fresh salad can be enjoyed as a meal or as a side. It's full of fresh veggies and tons of flavor—perfect for an easy lunch or dinner!

WATCH FULL RECIPE VIDEO



ingredients:

1 cup uncooked quinoa,

well rinsed

1/4 cup minced red onion

1 15-ounce can black beans,

drained and rinsed

1 cup frozen corn, thawed 3 Roma tomatoes, seeded

and diced

1 Tbsp. minced jalapeno (more or less to taste)

1/4 cup chopped cilantro

3 Tbsp. olive oil

Juice of 1 large lime

1/2 tsp. ground cumin

Salt and pepper to taste

nutrition:

282 calories

10 g fat

160 mg sodium

10 g protein

3 g sugar

Bring a pot of well-salted water to a boil; add guinoa, reduce heat to a simmer and cook 15 minutes until tender. Drain and fluff guinoa with a fork. Place red onion in a bowl and cover with cold water; let sit 15 minutes (this tames the onion's strong flavor), then drain and pat dry with paper towel.

Meanwhile, combine beans, corn, tomatoes and jalapeno in a large bowl. Add warm quinoa and drained red onion. Drizzle olive oil and lime juice over all and toss gently to coat. Add cumin, cilantro and a generous pinch of salt and toss gently to combine. Taste and adjust seasoning.

Salad: **Tabbouleh**

4-6 servings • 69 calories/serving

Tabbouleh is a Middle Eastern salad made of fresh herbs and bulgur. It's light, refreshing, and makes a great side dish or can be served on top of pita bread.

WATCH FULL RECIPE VIDEO



ingredients:

1/3 cup bulgur (cracked wheat, medium-grind)

1 cup curly parsley leaves, packed, very finely minced (about 1/3 cup, minced)

2 Tbsp. minced chives

2 Tbsp. minced fresh mint or basil

2 Roma tomatoes, seeded and very finely chopped

1/2 red bell pepper, seeded and very finely chopped

1/2 tsp. coarse sea salt

2 Tbsp. really good olive oil

2 Tbsp. freshly squeezed lemon juice

nutrition:

69 calories

5.7 g fat

8.5 mg sodium

0.7 g protein

3.8 g carbs

1.2 g fiber

Place the bulgur in a bowl and cover with warm water; let sit 15 to 20 minutes, until it is al dente, like pasta. (You want to maintain a slightly firm, toothy texture; the bulgur will continue to soften after you've made the tabbouleh.) Drain the bulgur in a fine sieve and squeeze out as much water as you can with your hands. Place prepared bulgur in a bowl and fluff it with a fork. Add the rest of the ingredients and use a spatula to fold the ingredients gently together. Like most such dishes, this gets better over a couple of hours as the flavors meld.

For serving:

Serve as a side dish to grilled chicken or fish, or as a topping for wedges of warm pita bread. Add diced cooked chicken to make a main-dish salad.

Side Dish: Red White & Blue Potato and Egg Salad

4 servings • 317 calories / serving

This savory, flavor-filled recipe uses a trio of potatoes, which makes a beautiful and protein-packed side dish for any meal.

WATCH FULL RECIPE VIDEO



inaredients:

1½ pounds new or fingerling

potato medley, washed

2 large eggs, boiled and peeled

1 teaspoon Kosher salt

1 teaspoon red pepper flakes

1/2 teaspoon ground black pepper

1 tablespoon chopped fresh parsley

1 tablespoons chopped fresh chives

dressing:

1 1/2 tablespoons apple

cider vinegar

1 tablespoons whole grain mustard

1 teaspoon honey

1 tablespoon minced garlic,

(1 garlic clove)

1/4 cup extra virgin olive oil

nutrition:

317 calories

17 g fat

7 g protein

372 mg sodium

788 mg potassium

35 g carbs

5 g fiber

5 g sugar

93 mg cholesterol

Fill a large stockpot with 1 1/2" of water and potatoes. Place over high heat and bring water to a slow boil. Once water starts to bubble, lower heat to low, cover pot and cook potatoes for 15 minutes or until potatoes are easily poked through with a fork.

Meanwhile add dressing ingredients to a small bowl and whisk. Set aside. Remove potatoes from pan and cut into bite size pieces and place into serving bowl. Coarsely chop eggs, add to potatoes along with red pepper flakes, salt, pepper, parsley, and chives.

For serving:

Drizzle dressing over top and gently toss together. Serve immediately or store in the refrigerator until ready to serve.

Side Dish: Easy Roasted Vegetables

4 servings • 148 calories / serving

Wow your friends with this roasted vegetable side dish that's as beautiful as it is healthy.

WATCH FULL RECIPE VIDEO



ingredients:

3 pounds root vegetables and/or winter squash (beets, carrots, butternut squash, sweet potatoes, new potatoes, etc.), peeled and cut into 1-inch chunks

1 teaspoon dried herb blend Kosher salt and ground pepper

Olive oil

Juice of 1/2 lemon

Handful of chopped parsley

nutrition:

148 calories

4 q fat

20 mg sodium

10 g fiber

5 g protein

19 g carb

Preheat oven to 425°. In a bowl, drizzle vegetables with a tablespoon or two of olive oil; sprinkle with herbs, salt and pepper and toss to coat thoroughly. Transfer the vegetables to a large rimmed baking sheet. Roast for about 40 minutes, until vegetables are tender when pierced with the tip of a paring knife.

For serving:

Squeeze lemon juice over vegetables and scatter with parsley before serving.

Side Dish: Broccoli, Mushroom & Whole Grain Bake

6 servings • 210 calories / serving

Looking for a warm and comforting side dish that's perfect for celebrations, without all the extra fat and calories? Try this tasty and easy recipe!

WATCH FULL RECIPE VIDEO



inaredients:

2 cups cooked brown rice, farro or barley

1 head of broccoli, tender stems and florets finely chopped

1 (8 oz.) package brown mushrooms, finely chopped

1/2 onion, diced

2 cloves garlic, minced

1 tablespoon olive oil

1 teaspoon salt-free seasoning

1/2 cup lowfat ricotta cheese

1/4 cup plain nonfat Greek yogurt

1 egg, beaten

1 tablespoon minced fresh basil

2/3 cup shredded lowfat mozzarella cheese

Salt and freshly ground pepper

nutrition:

210 calories

9 g fat

230 mg sodium

20 g carbs

2 g fiber

13 g protein

Preheat oven to 350°; spray a 1.5-quart baking dish with nonstick spray. In a large lidded sauté pan, warm olive oil over medium-high heat until it shimmers. Add onion and mushrooms and stir to coat with oil; reduce heat to medium and sauté until translucent, about 8 minutes. Add garlic, seasoning and pinch of salt; sauté 1 minute. Add chopped broccoli stems and florets, raise the heat to medium-high and stir-fry the broccoli for 2 to 3 minutes, until it just begins to brown. Add 2 tablespoons of water to the pan and quickly cover; steam the broccoli until it's tender, about 2 minutes.

In a small bowl, whisk together the ricotta, yogurt and egg until well-combined. In a large mixing bowl, combine cooked grains, cooked vegetables and basil. Add salt and pepper to taste. Add ricotta mixture and 1/2 of the cheese, and stir gently to combine. Transfer mixture to the prepared baking dish; top with remaining cheese, then cover the pan with a piece of foil spritzed with baking spray. Bake for 30 minutes, then remove the foil and bake 20 more minutes, until the cheese begins to brown in spots. Let sit 10 minutes before serving.

Side Dish Grape & Goat Cheese Truffles

12 servings • 46 calories / serving

Looking for a unique side dish for your get-together? This fresh, tasty and easy recipe will help you prepare a unique crowd pleaser!

WATCH FULL RECIPE VIDEO



ingredients: 4 ounces fresh goat cheese, softened

2 ounces light cream cheese,

softened

1/4 cup toasted sliced almonds, finely

chopped

2 tablespoons minced fresh chives

12 seedless grapes

nutrition: 46 calories

3.6g fat

2.6g protein

46mg sodium

1g carbs

0.5g fiber

In a medium bowl, mix together the goat cheese and cream cheese. In a small bowl, mix together the almonds and chives. Use a teaspoon to scoop a bit of the cheese mixture into your hand; form it into a ball, and then press the grape into the cheese, pressing it into place to cover the grape completely. (This is a bit messy, but not at all difficult.) Repeat with the remaining grapes and cheese mixture. Roll each cheese-covered grape in the chive-almond mixture to coat lightly. Refrigerate at least 30 minutes to set the cheese.

Healthier Cincinnati Chili

8 servings • 252 calories / serving

Whether you're from the Tristate or are a transplant, you know what an icon Cincinnati-style chili is. Make this healthier version at home to get your fix!

WATCH FULL RECIPE VIDEO



ingredients:

2 pounds ground turkey (lean, extra lean or a combination)

3 tablespoons olive oil, divided

2 medium onions, diced

4 garlic cloves, minced

1/4 cup Colonel De's chili powder

1 tablespoon unsweetened

cocoa

1 teaspoon kosher salt

1 teaspoon cinnamon

1 teaspoon ground cumin

1/2 teaspoon ground allspice

1/4 teaspoon ground cloves

Dash of cayenne, or to taste

2 ripe tomatoes, diced

2 tablespoons cider vinegar

1 tablespoon Worcestershire sauce

1 bay leaf

1 can tomato sauce

2 cups water

nutrition: 252 calories

13 g fat

22 g protein

668 mg sodium

4 g carbs

2 g fiber

In a large heavy pot, heat 1 tablespoon olive oil over medium-high heat; crumble half of ground turkey into the pot and sprinkle with a pinch of salt. Cook, stirring occasionally to break turkey into small chunks, until it is no longer pink. Transfer to a bowl, pouring off any liquid. Add 1 tablespoon oil to the pot and cook the remaining turkey. Transfer to a bowl. Add 1 tablespoon oil to the pot and the onion and a pinch of salt. Cook, stirring frequently, until translucent, about 7 minutes. Add garlic and cook 1 minute. Add all spices and cook, stirring, for 1 minute. Add tomatoes, vinegar, Worcestershire sauce, bay leaf, tomato sauce and water. Return cooked turkey to pot. Bring to a boil, then cover and reduce heat; simmer about 1 hour 15 minutes. Remove bay leaf before serving with your favorite Cincinnati chili "ways".

For serving:

Serve atop cooked spaghetti squash, separated into strands with a fork (instead of actual spaghetti)

Top with:

- · Reduced-fat shredded cheddar cheese
- · Canned cooked beans, warmed
- · Diced white onion

Serve with oyster crackers

This recipe was made with help from **Bryn Mooth**, freelance food and wellness writer.

Healthy Pizza:

Homemade Pizza Dough

Makes dough for 2 medium-crust pizzas (about 1 1/2 pounds)

Who doesn't love pizza? It's possible to enjoy this fan favorite and still be mindful of your daily calorie intake. Start with making the dough at home!

WATCH FULL RECIPE VIDEO



inaredients:

1 1/4 cups warm water

1 package instant yeast

Pinch of sugar

3 1/4 cups all-purpose flour

1 1/4 teaspoon salt

2 tablespoons olive oil

Cornmeal for baking

In a glass measuring cup, stir together warm water, yeast and a pinch of sugar; let sit until yeast is very foamy. In the bowl of a stand mixer, stir together flour, olive oil and water with yeast. Turn mixer on low and stir just to combine, then sprinkle salt over dough and raise speed to medium-high. Let mixer knead for a couple of minutes until the dough is soft, smooth and just slightly sticky. (Alternately, place ingredients in a large bowl and mix by hand, then turn out onto a floured counter or pastry cloth and knead by hand.) Let rise for an hour if you have the time, or roll out immediately, either with a rolling pin or by stretching gently with your hands into a round.


Divide the ball of dough in half (if you're not making 2 pizzas, wrap half the dough tightly in plastic and freeze for a month or two). Preheat oven and pizza stone to 475°. Sprinkle stone with a bit of cornmeal; transfer dough round to stone, slash it in several places with the tip of a paring knife to prevent bubbles, and par-bake about 7 minutes. Top as desired and bake until toppings are done.

Pesto, Tomato & Ricotta Pizza

4 servings • 261 calories / serving

A healthy version of this all-time favorite just takes a few fresh ingredients. Give it a try tonight and you'll be enjoying a tasty meal in no time.

WATCH FULL RECIPE VIDEO



ingredients: Half batch homemade

pizza dough

1 cup part-skim ricotta cheese

1/2 cup prepared pesto

1 pint cherry tomatoes, halved

1/2 cup grated Parmesan cheese

nutrition: 261 calories

18 g fat

693 mg sodium

13 g carbs

13 g protein

<1 g fiber


Par bake pizza crust; remove from oven. Spread pesto evenly over crust, then scatter tomatoes over the top. Spoon dollops of ricotta over the pizza, then scatter grated Parmesan over. Bake at 475° for 10–15 minutes, until crust is browned in spots and cheese is soft.

Zucchini & Goat Cheese Pizza

4 servings • 202 calories / serving

A healthy version of this all-time favorite just takes a few fresh ingredients. Give it a try tonight and you'll be enjoying a tasty meal in no time.

WATCH FULL RECIPE VIDEO



ingredients:

Half batch homemade

pizza dough

2 large zucchini, thinly sliced

1 clove garlic, grated

1/2 teaspoon salt

1 tablespoon olive oil

1/2 teaspoon dried Italian

seasoning

Freshly ground pepper

1 cup shredded mozzarella

2 ounces goat cheese, crumbled

1 to 2 teaspoons slivered fresh

basil

nutrition:

202 calories

13 g of fat

739 mg of sodium

13 g of carbs

9 g of protein

1 g of fiber

About half an hour before baking, toss zucchini slices and garlic with salt in a colander. Let sit 30 minutes to soften zucchini, then drain and pat dry. In a bowl, toss zucchini with olive oil, Italian seasoning and pepper. Par bake pizza crust; remove from oven. Scatter mozzarella over crust, then arrange zucchini in a single layer, then top with crumbled goat cheese. Bake at 475° for 10–15 minutes, until crust is browned in spots and cheese is soft.

Spiral Potato Pizza with Rosemary

4-6 servings • 436 calories / serving

Win the hearts of all your pizza-loving friends with this twist on the classic favorite dish!

WATCH FULL RECIPE VIDEO



ingredients:

Half batch homemade

pizza dough

1 Tbsp. table salt

2 lb. (4 or 5) medium Yukon Gold

potatoes, peeled

1 medium yellow onion, very

thinly sliced

1/2 tsp. freshly ground

black pepper

4 Tbsp. olive oil

1 Tbsp. minced fresh rosemary

leaves

nutrition:

436 calories

14 g fat

485 mg sodium

622 mg potassium

70 g carbs

4 g fiber

1 g sugar

10 g protein

Preheat oven to 475°. Combine the salt and four cups of warm water in a large bowl; stir to dissolve the salt. Use a spiral slicer fitted with the small shredding blade to spiral-cut the potatoes one at a time; add sliced potato to salted water. Let soak for about 45 minutes to soften. Drain in a colander and squeeze as much moisture out of the potatoes as you can with your hands, then pat dry with paper towel. In a bowl, combine potato, onion slices, pepper, rosemary and olive oil, tossing to coat. Spread the potato mixture evenly over the dough, covering from edge to edge. Bake 25–30 minutes, or until potatoes and crust start to get golden brown.

Winter Warm-Ups:

Cozy Winter Drinks

see individual recipes for servings and calories

When winter's chill sets in, it's natural to gravitate toward comforting food and drinks to warm yourself up. Give these tasty treats a try on your next snow day.

WATCH FULL RECIPE VIDEO



Tastes Like Milk & Cookies (1 serving)

ingredients: 1c heated unsweetened

almond milk

½ tsp cocoa ¼ tsp cinnamon

¼ tsp allspice pinch cloves pinch ginger

2 tsp pure maple syrup ¼ tsp vanilla extract nutrition:

74.5 calories

2.9 g fat

154.2 mg sodium 12.1 g carbs

2.1 g fiber1.3 g protein

Add all ingredients together and stir thoroughly.

Logs on the Fire (1 serving)

Dairy-free and no sugar-added hot chocolate

ingredients:

1c heated unsweetened almond milk

1 ½ tbsp. cocoa powder

1 ½ tbsp. maple syrup

optional 1/2 tsp of vanilla extract

stir thoroughly

pinch of cayenne pepper mini pretzel sticks (logs) nutrition:

126.6 calories

3.6 g fat

153.7 mg sodium 25.8 g carbs

3.7 g fiber
2.6 g protein

Add all ingredients together and stir thoroughly.

Winter Warm-Ups:

Warm & Cozy

4–6 servings • 288.1 calories / serving

When winter's chill sets in, it's natural to gravitate toward comforting food and drinks to warm yourself up. Give these tasty treats a try on your next snow day.

WATCH FULL RECIPE VIDEO



sweet potato ingredients:

2 large sweet potatoes

2 tbsp. olive oil

1 tsp paprika

½ tsp chili powder

1 tsp sea salt

1/4 tsp black pepper

bean dip ingredients: 1 can black beans

1 avocado

1 garlic clove

1 tbsp lime juice

pinch of sea salt and

black pepper

1/4 tsp cumin

2 tbsp water

pinch of paprika

nutrition:

288.1 calories

9.4 g fat

24.9 mg sodium

42.9 g carbs

13.6 g fiber

10.5 g protein

Cut sweet potatoes in ¼ - ½in fries. Place in large bowl, add olive oil, paprika, chili powder, sea salt and pepper and mix together. Place fries on baking sheet so they don't overlap. Cook at 400° for 15 minutes. Flip and cook for another 10 minutes.

While the fries cook, in a small food processor add the black beans, avocado, garlic clove and blend together. Scrape down the side and add lime juice, sea salt, black pepper and cumin. Blend. Add water. Blend again. Transfer to serving bowl, add paprika or any seasoning you like.

Winter Warm-Ups:

I'm Dreaming of a White Bean Soup

2 servings • 319 calories / serving

When winter's chill sets in, it's natural to gravitate toward comforting food and drinks to warm yourself up. Give these tasty treats a try on your next snow day.

WATCH FULL RECIPE VIDEO



ingredients: ½ small white onion

2 cloves garlic

1 cup vegetable broth

1 can 15 oz white beans (great

northern)

1 tsp cumin

cook 15 mins

2 pinches of sea salt

nutrition: 319 calories

0.8 g fat

484.2 mg sodium 60.2 g carbs 12.6 g fiber 19 g protein

Heat pan on medium heat. Add cumin, heat for 2-3 mins. Add vegetable broth, onions, garlic and beans and cook for 15 mins. Add salt and cook for five more minutes.

St. Patty's Day: Refreshing St. Patty's Day

see individual recipes for servings and calories

We have a whole day's worth of tasty and healthy recipes you can cook up to drive out your own metaphorical snakes, just like St. Patrick.

WATCH FULL RECIPE VIDEO



Shamrock Smoothie (2 servings)

ingredients:

\$\frac{3}{4}\$ cup Almond Milk \quad \qq \qquad \quad \quad

Add all ingredients to blender and blend until smooth.

Lucky Charm (6–8 servings)

ingredients:	½ cucumber, sliced	nutrition:	3 calories
	½ lime, sliced		0 g fat
	2 sprigs of mint leaves		0.4 mg sodium
	Water		0.8 g carbs
			0.2 g fiber
			0.1 g sugar
			0 g protein

In a pitcher combine cucumber and lime slices with mint sprigs. Fill with water. For better results, wait 30 minutes before serving.

St. Patty's Day: Leprechaun-Approved Dips

see individual recipes for servings and calories

These three dips will give you those healthy avocado fats to keep your energy up during your St. Patty's Day festivities.

WATCH FULL RECIPE VIDEO



Luck-amole (4 servings)

ingredients: 1 large Avocado

½ lime(juiced) ¼ tsp sea salt

1 roma tomato, chopped 2 tbsp onion – or 1 shallot 2 tbsp chopped cilantro *nutrition:* 104.4 calories

7.9 g fat

150.3 mg sodium 8.6 g carbs 4.6 g fiber 3.6 g sugar 2.0 g protein

Blend avocado, lime juice and sea salt in blender until mixed. Add chopped tomato, chopped onion/shallot and cilantro and pulse until mixed. You want it with chunks, not smooth.

Leprechaun Dip (4 servings)

ingredients:

1 garlic clove
2 small avocados
2 tbsp apple cider vinegar
3 tbsp lemon juice
¼ cup basil leaves
¼ cup parsley

½ cup green onion (no white parts)

nutrition: 188.2 calories

15.4 g fat 9.1 mg sodium

13.0 g carbs 9.1 g fiber 3.8 g sugar 3.8 g protein

Put all ingredients in a blender and blend for 20-30 seconds. Scrape down sides and continue blending from 15 more seconds. Repeat until desired consistency is reached.

Humm-Irish Dip (6 servings)

ingredients:

15oz can chickpeas, rinsed, drained

1 garlic clove

2 tbsp olive oil (optional, add water instead)

2 tbsp lemon juice2 tbsp tahini1 tsp cumin

1/4 tsp salt (optional)

1 avocado

nutrition: 205.7 calories

13.0 g fat

291.0 mg sodium

17.3 g carbs
7.3 g fiber
1.9 g sugar
6.1 g protein


Put all ingredients in food processor and blend, scrape sides and add water (1 tbsp at a time) as necessary to reach the desired consistency.

St. Patty's Day: Pot O' Gold Stew & Kalecannon

see individual recipes for servings and calories

This year, instead of loading up on cholesterol and sodium, why not try this hearty and healthy stew and our twist on colcannon. It's packed with flavor without adding any unnecessary salt.

WATCH FULL RECIPE VIDEO



stew ingredients:

2-4 cups veggie stock nutrition: 4 servings

2 stalks celery, chopped 175 calories/serving

1 onion or 2 shallots, chopped 0.5 g fat

4 cloves garlic, minced ½ cup whole wheat flour

3 carrots, chopped

8-12oz mushrooms, quartered

2 lb gold potatoes, cut into

chunks

2 tbsp tomato paste 1 tsp dried thyme 1 tsp dried rosemary

½ tsp black pepper

37 g carbs 4.4 g fiber 5.3 g sugar 6.5 g protein

460.7 mg sodium

kalecannon ingredients: 4 large russet potatoes, skinned and halved

3 cups kale

3/4 cup unsweetened almond

½ tsp garlic powder ½ tsp black pepper

4–6 servings

100 calories/serving

0.7 g fat

76.7 mg sodium 42.9 g carbs 7.4 g fiber

2.8 g sugar 5.6 g protein

Heat a large pot on med-high. Add ½ cup vegetable stock, celery, shallot and garlic and heat for 5 mins. Add ½ cup of flour and coat the vegetables. Add in 2 cups vegetable stock and stir. Add in the carrots, mushrooms, potatoes, tomato paste, dried thyme, dried rosemary, black pepper and 1 cup vegetable stock. Cook for 10-15 mins. Add 1 tbsp of flour at time if you would like the stew to be thicker.

nutrition:

While the stew cooks, boil the potatoes for the colcannon in a separate large pot. This may take about 20-25 mins. Use the stew to steam the kale while the colcannon potatoes boil. The kale will go from strong and crisp to wilted. When the potatoes are ready, drain the water and add the almond milk, garlic pepper and black pepper. Mash the potatoes, add the kale and stir.

Drinks:

Refreshing Summer Drinks

3-5 servings • 0-150 calories per serving

With only 2–3 ingredients, these summertime drinks won't overload you with sugar. They're all natural, have no sugar added, and are guaranteed to be refreshing all summer long!

WATCH FULL RECIPE VIDEO



Summer Oasis (3-4 servings)

ingredients: 4c Watermelon

> 1 Squeezed Lime 3/4c Water

Blend until smooth, serve immediately.

Spine-Tingler (3-4 servings)

ingredients: 4c Watermelon

> 1 Squeezed Lime 3/4c Water 1 Radish

Blend until smooth, serve immediately.

Berry Aid (5-6 servings)

inaredients: **4c Strawberries**

> **1pint Blueberries** 6oz pkg Raspberries

1c Water

Blend until smooth, serve immediately.

Sweetheart (3-4 servings)

ingredients: 2 Oranges (1 peeled,

1 squeezed)

2 Squeezed Lemons

2c Water

Blend until smooth, serve immediately.

Red, White & Blue (4-5 servings)

ingredients: 1/2c Cherry Tomatoes

4 Clementines

4c Honeydew

2c Water

Blend until smooth, serve immediately.

TCH (4-5 servings)

ingredients: 1/2c Cherry Tomatoes

4 Clementines

4c Honeydew

2c Water

Blend until smooth, serve immediately.

Drinks:

Refreshing Summer Smoothies

see individual recipes for servings

These all natural ingredients give you a healthy way to have a little summertime treat. The perfect refresher on a hot summer day!

WATCH FULL RECIPE VIDEO



The Smooth One (1 serving)

ingredients:

1/2c Frozen Mango

1/2c Frozen Pineapple

1 Frozen Banana

1/4c ice

1/2c water

Blend until smooth, serve immediately.

Kiwi Melonberry (1 serving)

ingredients:

1 Frozen Kiwi

1/3c Frozen Blueberries

1/3c Frozen Watermelon

1/4c ice

1/2c water

Blend until smooth, serve immediately.

The Refresher (1 Serving)

ingredients:

3/4c Frozen Pineapple

1/2c Orange Juice

1/2c ice

Blend until smooth, serve immediately.

Drinks:

Irresistible July 4th Smoothies

see individual recipes for servings

These all natural ingredients give you a healthy way to have a little summertime treat. The perfect refresher on a hot summer day!

WATCH FULL RECIPE VIDEO



Tried & True (1 serving)

ingredients:

1 ½ frozen bananas

1 ½ cup frozen strawberries

4-5 ice cubes

Add ingredients and water (as needed) to blender. Blend until smooth and enjoy.

Piña Kale-ada (1 serving)

ingredients:

1 frozen banana

½ cup frozen pineapple

1/4 cup frozen kale

4-5 ice cubes

Add ingredients and water (as needed) to blender. Blend until smooth and enjoy.

Berry Blast (1 serving)

ingredients:

1 frozen banana

1 cup frozen mixed berries (blueberries, raspberries, strawberries)

4-5 ice cubes

Add ingredients and water (as needed) to blender. Blend until smooth and enjoy.

Nutritional benefits:

Berries contain compounds called flavanoids, such as anthocyanin, which can boost memory function and may reduce the risk of chronic disease. Pro tip: the darker the berry, the higher the flavanoid content. Bananas are a great source of fiber, which is known to boost heart health by reducing blood fats, such as cholesterol and triglycerides. Pineapple also packs plenty of fiber. High-fiber snacks will keep you satisfied longer and can also help maintain steady blood sugar levels. Kale is a power-packed veggie that gets its superfood reputation from its many nutrients, including fiber, iron, folic acid, potassium, magnesium, and vitamins A, C, and K.

Variations:

- Add ½ cup of unsweetened yogurt for gut-benefiting probiotics, bonebuilding calcium, and protein for muscle health and satiety.
- Add a scoop of flax, chia, or hemp seeds to add a boost of healthy fats and fiber.
- Replace water with juice or milk of choice.
- Make all three flavors and layer them in a glass.
- · Pour smoothies into popsicle molds and freeze until solid.
- Pour in a splash of your favorite spirit for an adults-only version



